

IMMINGHAM EASTERN RO-RO TERMINAL



Appendix 3 to Proposed Changes Notification Report - Engineering Sections Drawings and Plans

Document 10.3.5

APFP Regulations 2009 – Regulation 5(2)(q)

PINS Reference - TR030007

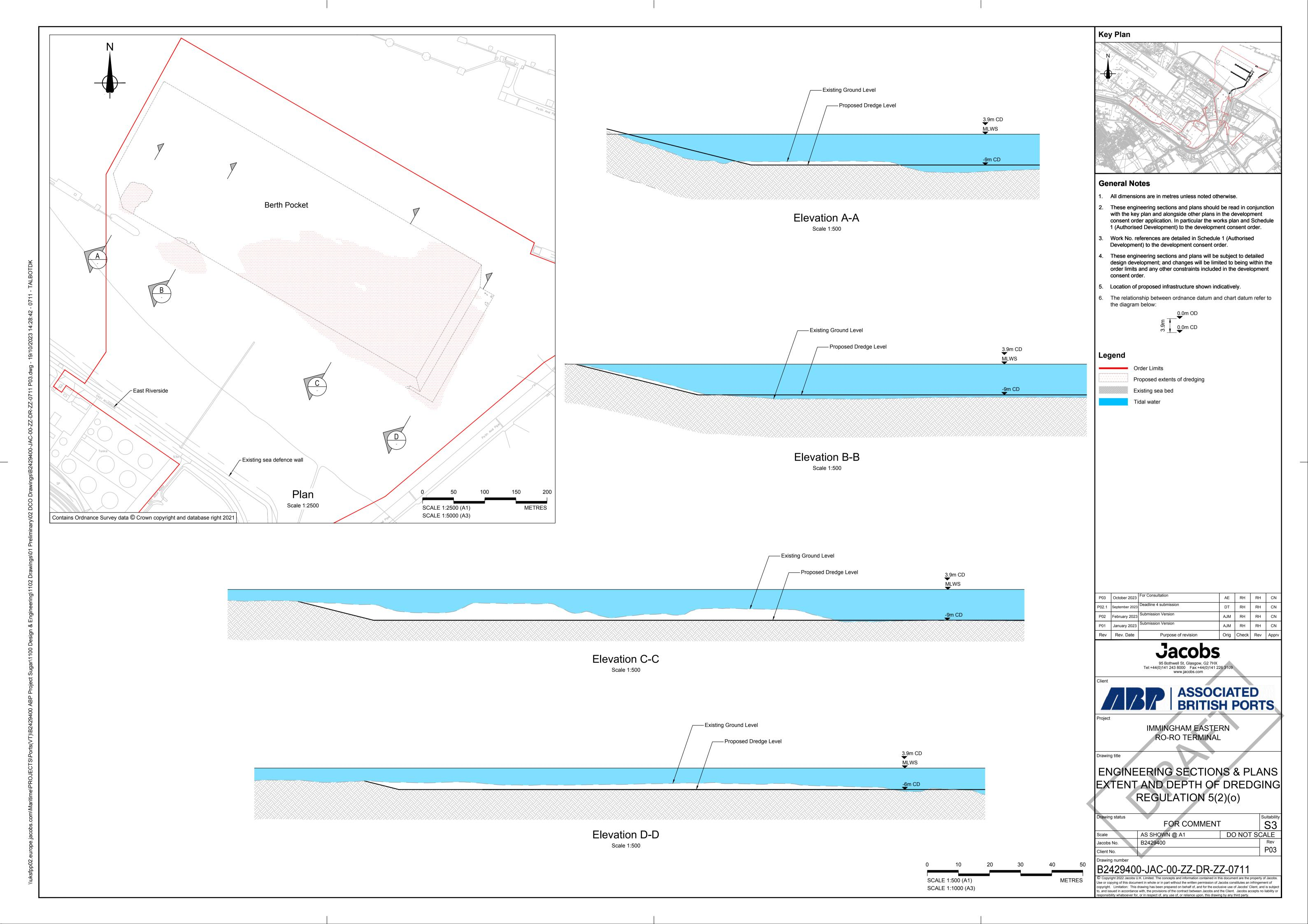
October 2023

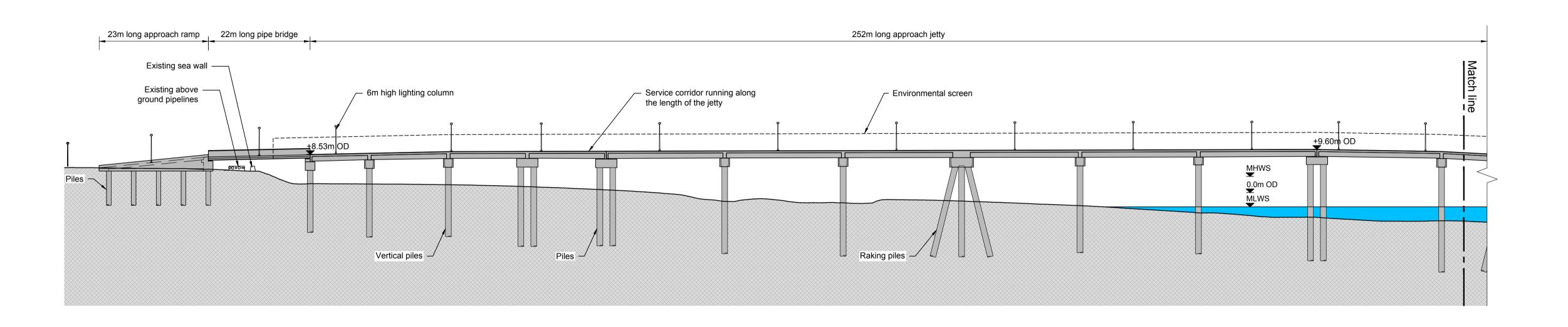
Document Information

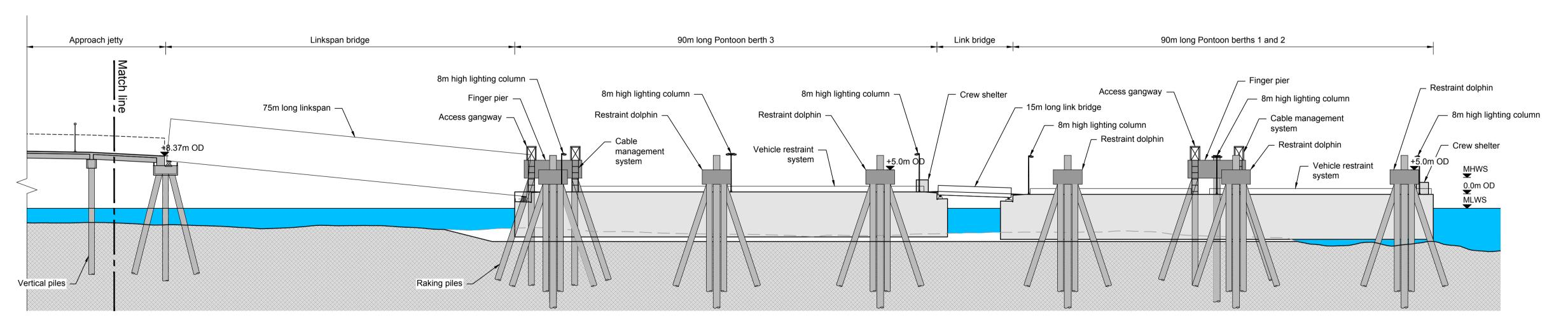
Document Infor	Document Information				
Project	mmingham Eastern Ro-Ro Terminal				
Document title	Appendix 3 to Proposed Changes Notification Report -				
	Engineering Sections Drawings and Plans				
Commissioned Associated British Ports					
by					
Document ref	10.3.5				
APFP Reg	Regulation 5(2)(q)				
2009					
Prepared by	ABP Project Team				

Date	Version	Revision Details
10/2023	01	


i



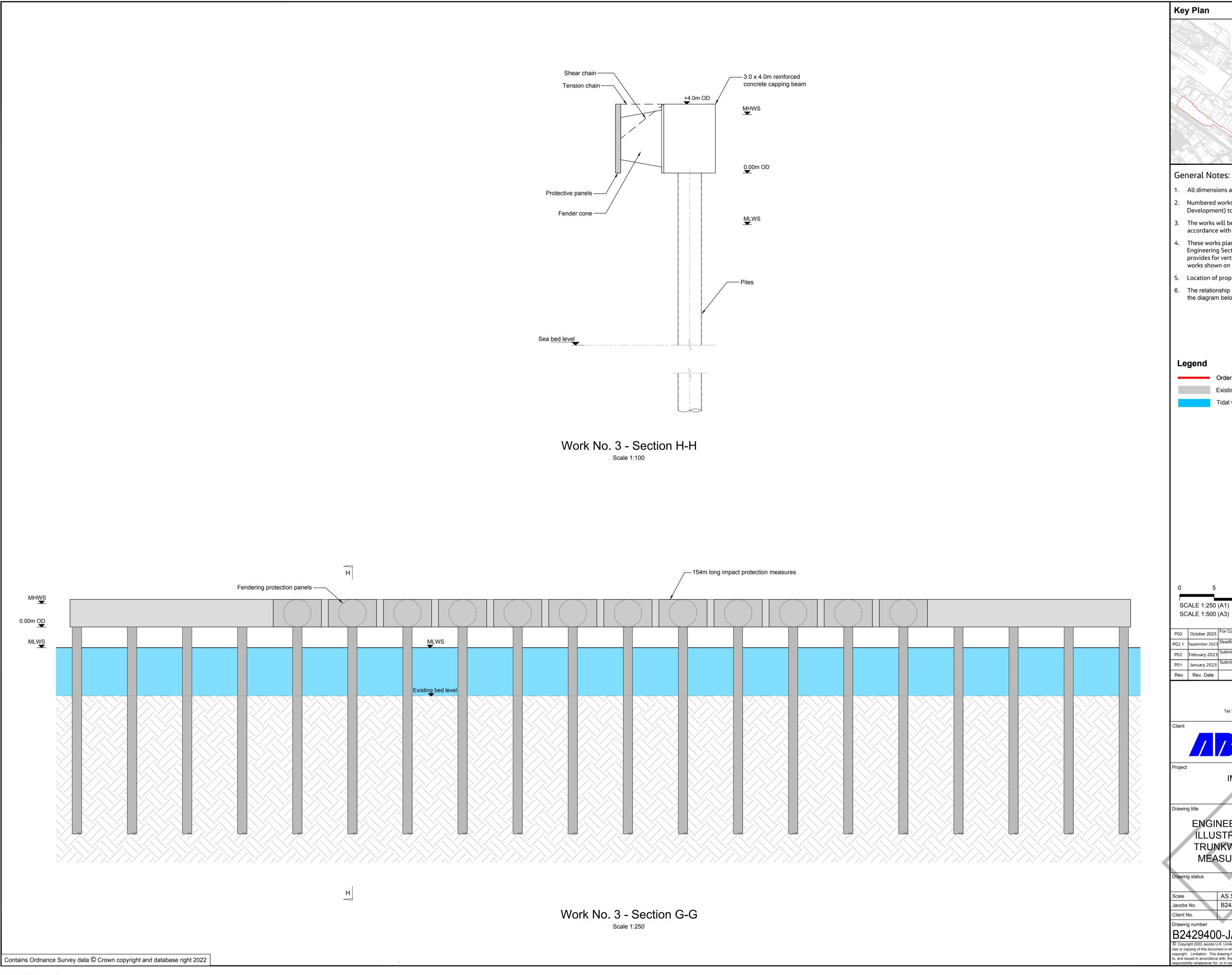


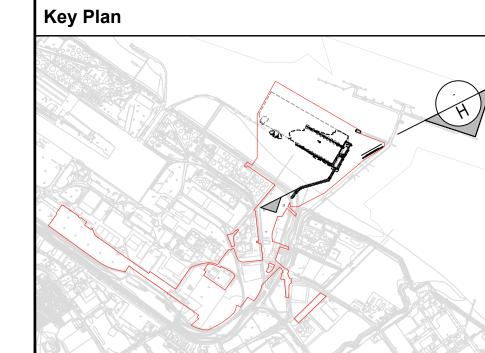


Work No. 1 and 2 - Section E-E
Scale 1:500



© Copyright 2022 Jacobs U.K. Limited. The concepts and information contained in this document are the property of Jacobs. Use or copying of this document in whole or in part without the written permission of Jacobs constitutes an infringement of copyright. Limitation: This drawing has been prepared on behalf of, and for the exclusive use of Jacobs' Client, and is subjecto, and issued in accordance with, the provisions of the contract between Jacobs and the Client. Jacobs accepts no liability or





General Notes:

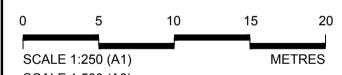
- 1. All dimensions are in metres unless otherwise stated.
- 2. Numbered works are references to works in schedule 1 (Authorised Development) to the Development Consent Order.
- 3. The works will be subject to Detailed Design Development in accordance with the Development Consent Order.
- These works plans should be read in conjunction with the Engineering Sections and Plans. The Development Consent Order provides for vertical deviation with reference to the levels of the works shown on the Engineering Sections and Plans.
- 5. Location of proposed infrastructure shown indicatively.
- 6. The relationship between ordnance datum and chart datum refer to the diagram below:



Legend



Tidal water



P03	October 2023	1 of Consultation	AE	RH	RH	CN
P02.1	September 2023	Deadline 4 submission	DT	RH	RH	CN
P02	February 2023	Submission Version	MLA	RH	RH	CN
P01	January 2023	Submission Version	MLA	RH	RH	CN
Rev	Rev. Date	Purpose of revision	Orig	Check	Rev	Apprv

Jacobs 95 Bothwell St, Glasgow, G2 7HX Tel:+44(0)141 243 8000 Fax:+44(0)141 226 3109 www.jacobs.com



IMMINGHAM EASTERN RO-RO TERMINAL

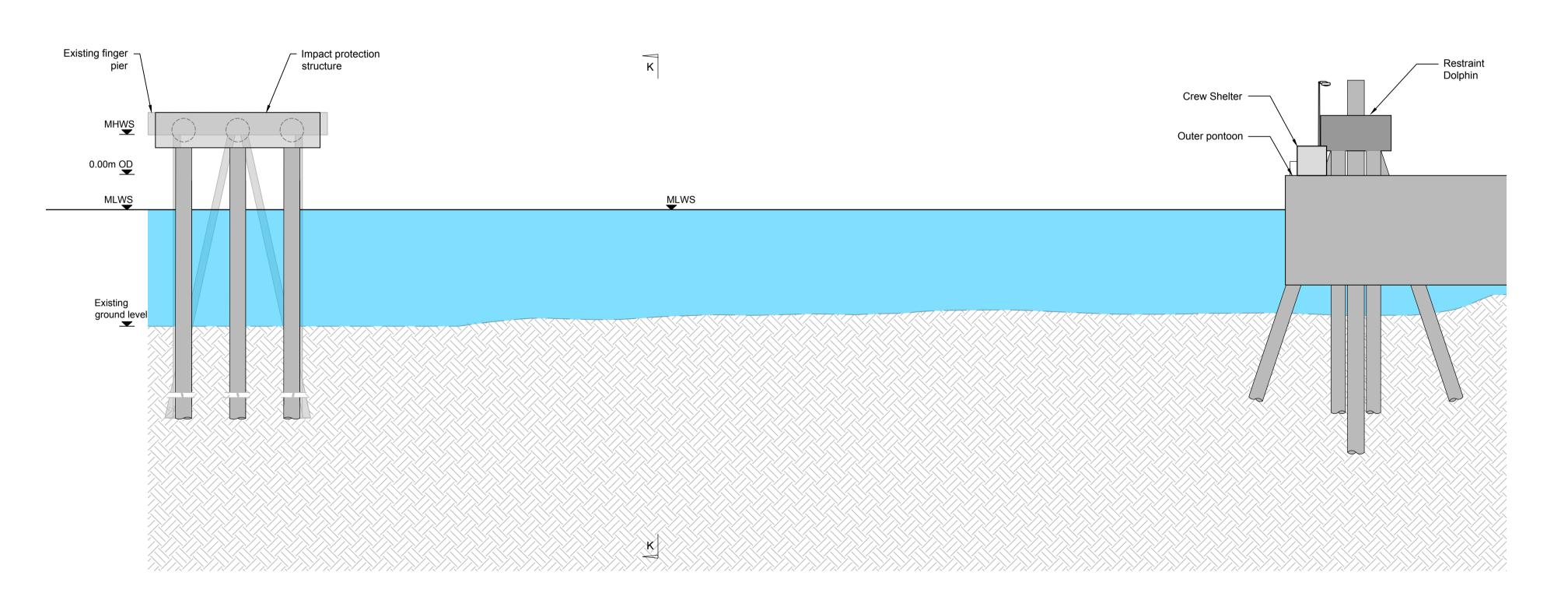
ENGINEERING SECTIONS & PLANS ILLUSTRATIVE CROSS SECTIONS TRUNKWAY IMPACT PROTECTION MEASURES REGULATION 5(2)(o)

Suitabilit S4 SUBMISSION VERSION AS SHOWN @ A1 B2429400 Jacobs No. P03 Client No.

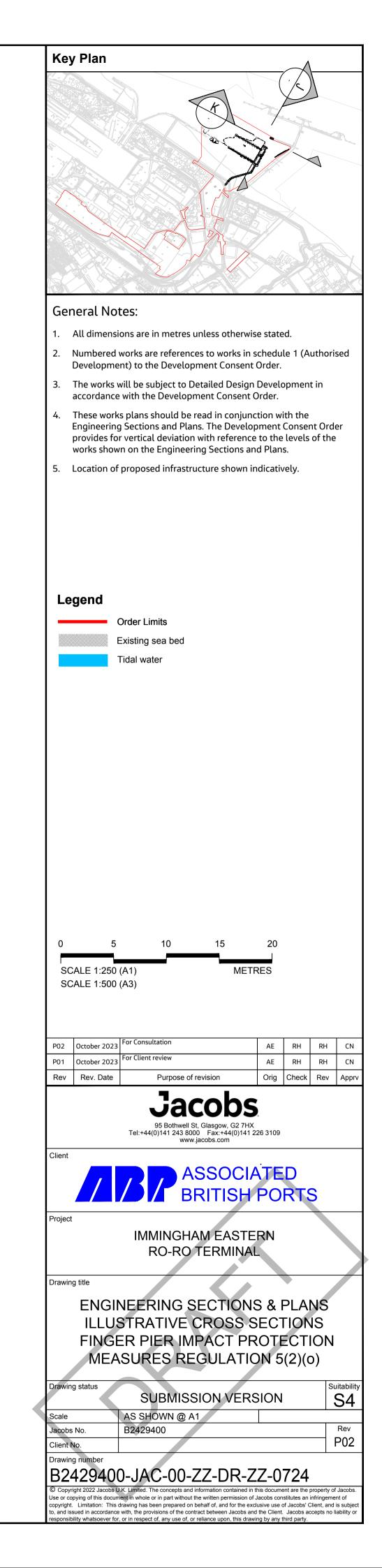
B2429400-JAC-00-ZZ-DR-ZZ-0723

© Copyright 2022 Jacobs U.K. Limited. The concepts and information contained in this document are the property of Jacob Use or copying of this document in whole or in part without the written permission of Jacobs constitutes an infringement of copyright. Limitation: This drawing has been prepared on behalf of, and for the exclusive use of Jacobs' Client, and is subject to, and issued in accordance with, the provisions of the contract between Jacobs and the Client. Jacobs accepts no liability or responsibility whatsoever for, or in respect of, any use of, or reliance upon, this drawing by any third party.



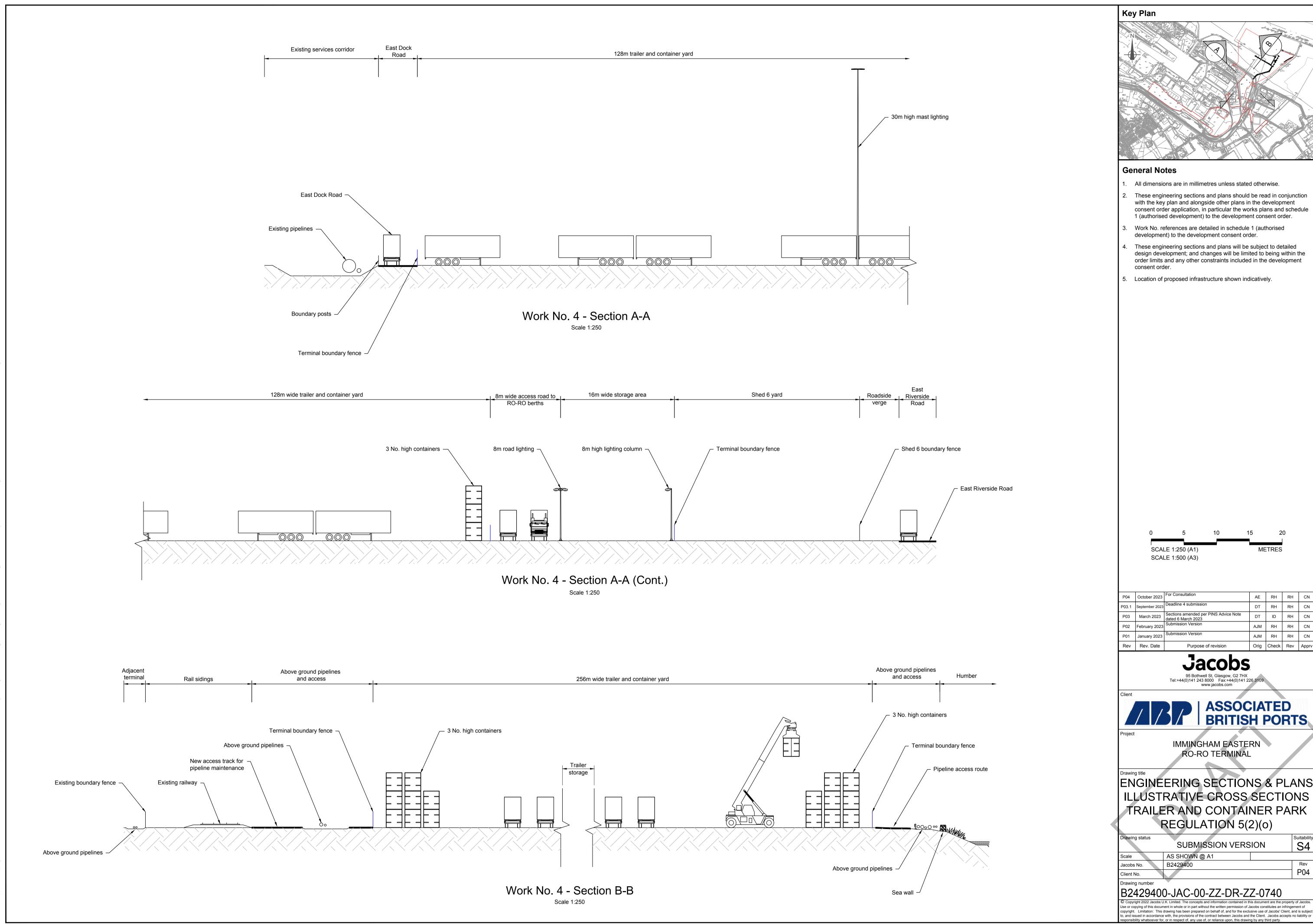


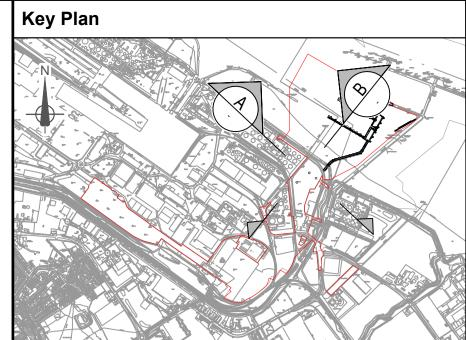
Work No. 3 - Section J-J
Scale 1:250



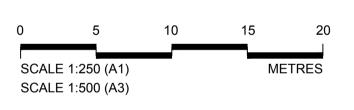
ENGINEERING SECTIONS & PLANS EXTENT AND DEPTH OF DREDGING REGULATION 5(2)(o)

Contains Ordnance Survey data © Crown copyright and database right 2022





- 2. These engineering sections and plans should be read in conjunction with the key plan and alongside other plans in the development consent order application, in particular the works plans and schedule
- Work No. references are detailed in schedule 1 (authorised
- design development; and changes will be limited to being within the order limits and any other constraints included in the development



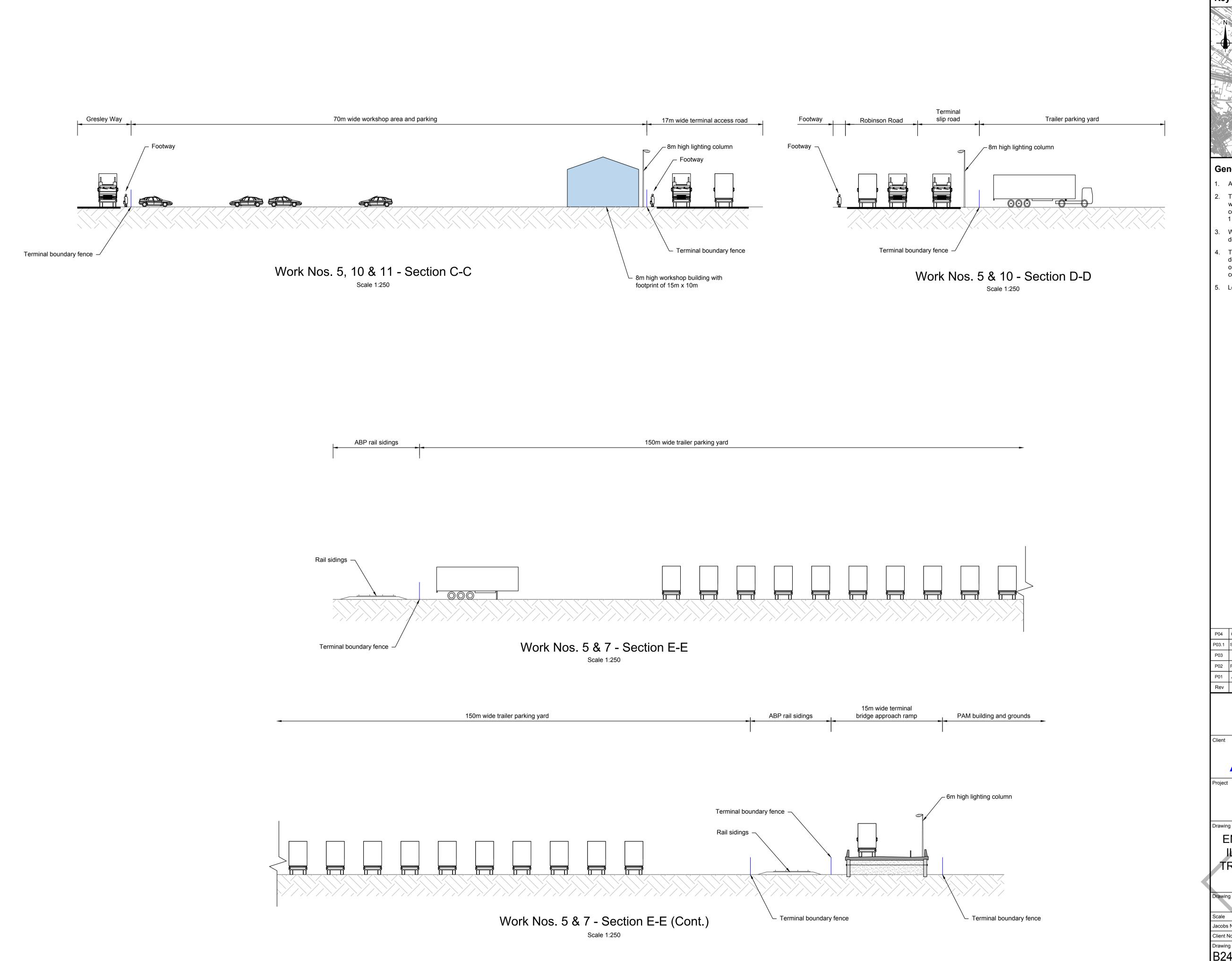
P04	October 2023	For Consultation	AE	RH	RH	CN
P03.1	September 2023	Deadline 4 submission	DT	RH	RH	CN
P03	March 2023	Sections amended per PINS Advice Note dated 6 March 2023	DT	ID	RH	CN
P02	February 2023	Submission Version	AJM	RH	RH	CN
P01	January 2023	Submission Version	AJM	RH	RH	CN
Rev	Rev. Date	Purpose of revision	Orig	Check	Rev	Apprv

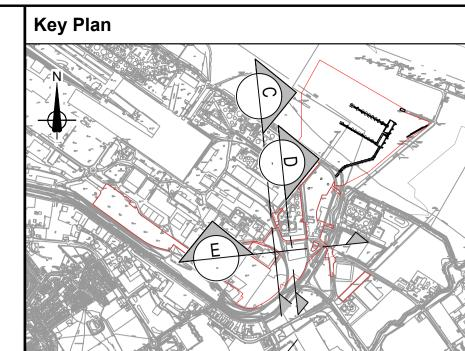


ENGINEERING SECTIONS & PLANS ILLUSTRATIVE CROSS SECTIONS TRAILER AND CONTAINER PARK

Drawing status	SUBMISSION VERS	ON Suitability
Scale	AS SHOWN @ A1	·
Jacobs No.	B2429400	Rev
Client No.		P04
Drawing number		

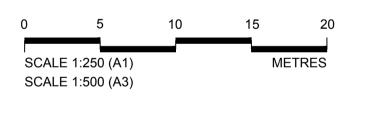
Use or copying of this document in whole or in part without the written permission of Jacobs constitutes an infringement of





General Notes

- 1. All dimensions are in millimetres unless stated otherwise
- 2. These engineering sections and plans should be read in conjunction with the key plan and alongside other plans in the development consent order application, in particular the works plans and schedule 1 (authorised development) to the development consent order.
- Work no. references are detailed in schedule 1 (authorised development) to the development consent order.
- 4. These engineering sections and plans will be subject to detailed design development; and changes will be limited to being within the order limits and any other constraints included in the development consent order.
- 5. Location of proposed infrastructure shown indicatively.



P04	October 2023	For Consultation	AE	RH	RH	CN
P03.1	September 2023	Deadline 4 submission	DT	RH	RH	CN
P03	March 2023	Sections amended per PINS Advice Note dated 6 March 2023	DT	ID	RH	CN
P02	February 2023	Submission Version	AJM	RH	RH	CN
P01	January 2023	Submission Version	AJM	RH	RH	CN
Rev	Rev. Date	Purpose of revision	Orig	Check	Rev	Apprv

95 Bothwell St, Glasgow, G2 7HX Tel:+44(0)141 243 8000 Fax:+44(0)141 226 3109 www.jacobs.com



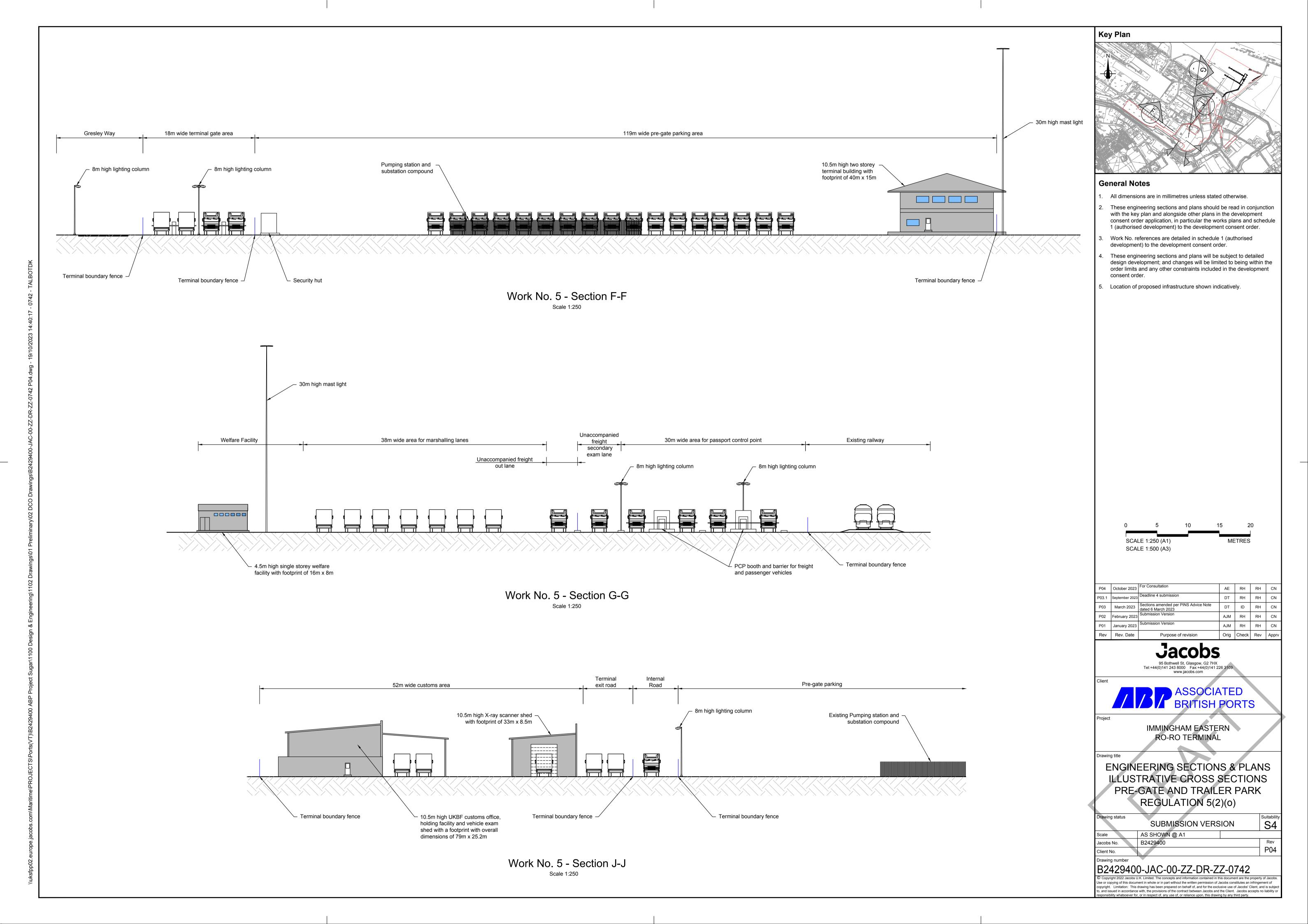
IMMINGHAM EASTERN RO-RO TERMINAL

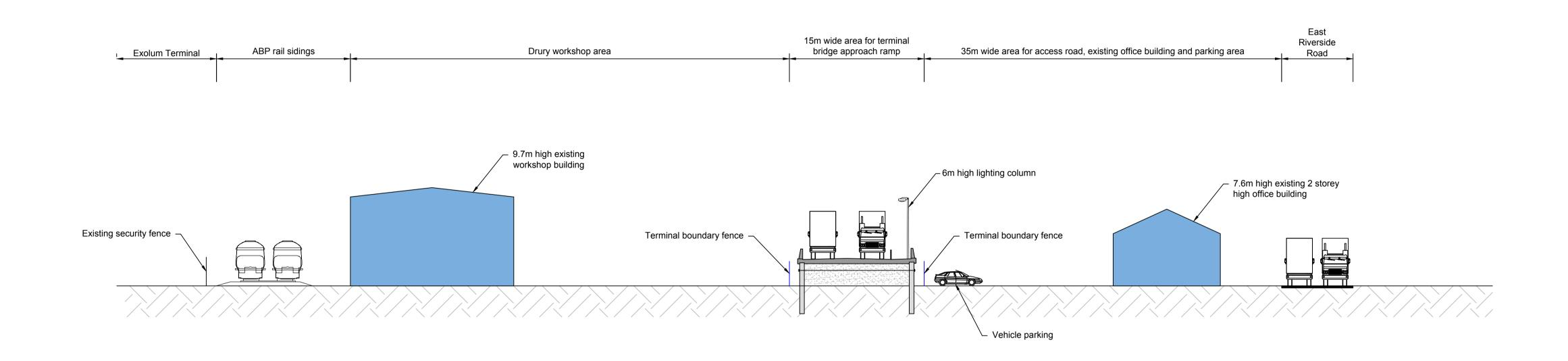
ENGINEERING SECTIONS & PLANS ILLUSTRATIVE CROSS SECTIONS TRAILER PARK & WORKSHOP AREA REGULATION 5(2)(o)

Suitabilit S4 SUBMISSION VERSION AS SHOWN @ A1 B2429400 Jacobs No. P04 Client No. Drawing number

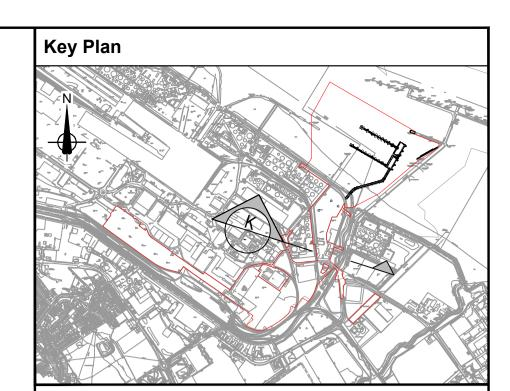
B2429400-JAC-00-ZZ-DR-ZZ-0741

Use or copying of this document in whole or in part without the written permission of Jacobs constitutes an infringement of copyright. Limitation: This drawing has been prepared on behalf of, and for the exclusive use of Jacobs' Client, and is subjecto, and issued in accordance with, the provisions of the contract between Jacobs and the Client. Jacobs accepts no liability or



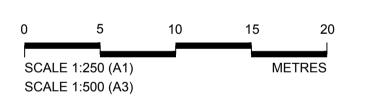


Work Nos. 4 & 7 - Section K -K



General Notes

- 1. All dimensions are in millimetres unless stated otherwise.
- 2. These engineering sections and plans should be read in conjunction with the key plan and alongside other plans in the development consent order application, in particular the works plans and schedule 1 (authorised development) to the development consent order.
- 3. Work No. references are detailed in schedule 1 (authorised development) to the development consent order.
- These engineering sections and plans will be subject to detailed design development; and changes will be limited to being within the order limits and any other constraints included in the development consent order.
- 5. Location of proposed infrastructure shown indicatively.



P04	October 2023	For Consultation	AE	RH	RH	CN
P03	August 2023	Client review	DT	ID	RH	CN
P02.1	September 2023	Deadline 4 submission	DT	RH	RH	CN
P02	February 2023	Submission Version	AJM	RH	RH	CN
P01	January 2023	Submission Version	AJM	RH	RH	CN
Rev	Rev. Date	Purpose of revision	Orig	Check	Rev	Apprv



95 Bothwell St, Glasgow, G2 7HX Tel:+44(0)141 243 8000 Fax:+44(0)141 226 3109 www.jacobs.com



Project

IMMINGHAM EASTERN RO-RO TERMINAL

Drawing title

ENGINEERING SECTIONS & PLANS
ILLUSTRATIVE CROSS SECTIONS
DRURY AREA
REGULATION 5(2)(0)

Scale AS SHOWN @ A1
Jacobs No. B2429400

Client No.

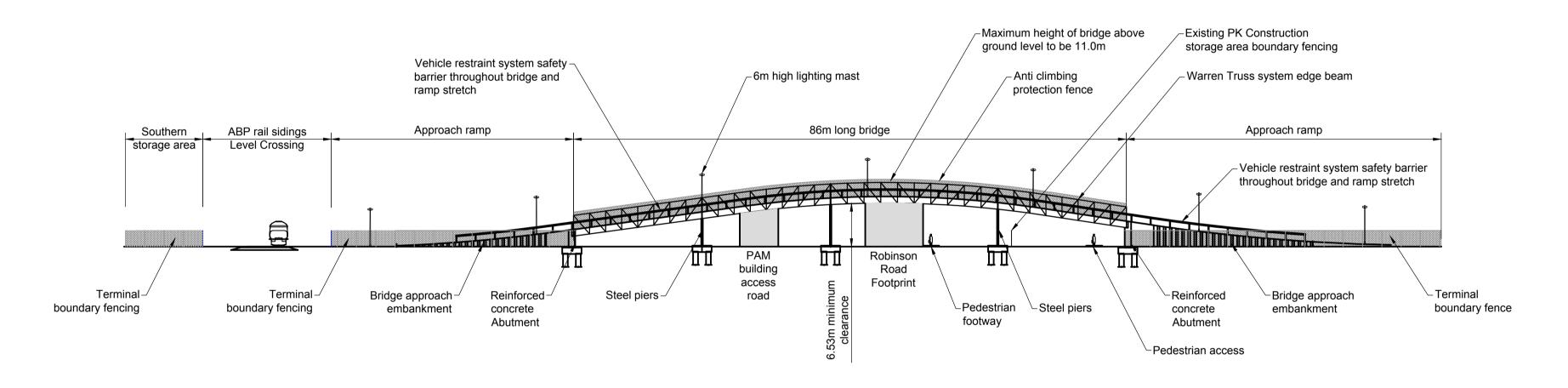
Drawing number

B2429400-JAC-00-ZZ-DR-ZZ-0743

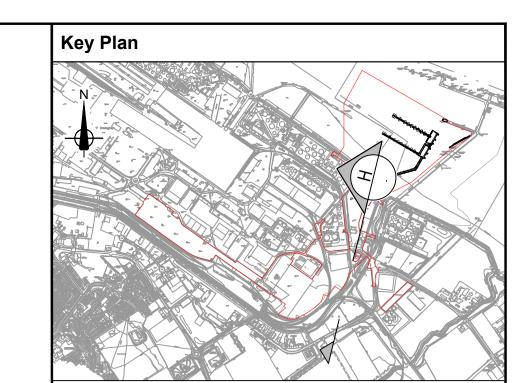
© Copyright 2022 Jacobs U.K. Limited. The concepts and information contained in this document are the property of Jacobs. Use or copying of this document in whole or in part without the written permission of Jacobs constitutes an infringement of copyright. Limitation: This drawing has been prepared on behalf of, and for the exclusive use of Jacobs' Client, and is subject to, and issued in accordance with, the provisions of the contract between Jacobs and the Client. Jacobs accepts no liability or responsibility whatsoever for, or in respect of, any use of, or reliance upon, this drawing by any third party.

Suitability S4

P04

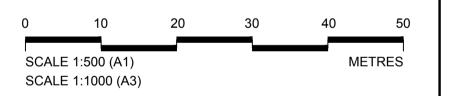


Work No. 5 and 7 - Section H-H



Notes

- 1. All dimensions are in millimetres unless stated otherwise.
- These Engineering sections and plans should be read in conjunction with the key plan and alongside other plans in the development consent order application. In particular the works plans and schedule 1 (Authorised development) to the development consent order.
- 3. Work No. references are detailed in schedule 1 (authorised development) to the development consent order.
- 4. These engineering sections and plans will be subject to detailed design development; and changes will be limited to being within the order limit and any other constraints included in the development consent order.
- 5. Location of proposed infrastructure shown indicatively.



P04	October 2023	For Consultation	AE	RH	RH	CN
P03	August 2023	Client review	DT	ID	RH	CN
P02.1	September 2023	Deadline 4 submission	DT	RH	RH	CN
P02	February 2023	Submission Version	BHW	RH	RH	CN
P01	January 2023	Submission Version	BHW	RH	RH	CN
Rev	Rev. Date	Purpose of revision	Orig	Check	Rev	Apprv

Jacobs. 95 Bothwell St, Glasgow, G2 7HX Tel:+44(0)141 243 8000 Fax:+44(0)141 226 3109 www.jacobs.com

ient



Project

IMMINGHAM EASTERN RO-RO TERMINAL

Drawing title

ENGINEERING SECTIONS & PLANS
ILLUSTRATIVE CROSS SECTIONS
ROBINSON ROAD BRIDGE
REGULATION 5(2)(0)

Drawing status	SUBMISSION VERSIO	N Suitability
Scale	1:500 @ A1	•
Jacobs No.	B2429400	Rev
Client No.		P04
Drawing number		

B2429400-JAC-00-ZZ-DR-ZZ-0750

© Copyright 2022 Jacobs U.K. Limited. The concepts and information contained in this document are the property of Jacobs. Use or copying of this document in whole or in part without the written permission of Jacobs constitutes an infringement of copyright. Limitation: This drawing has been prepared on behalf of, and for the exclusive use of Jacobs' Client, and is subjecto, and issued in accordance with, the provisions of the contract between Jacobs and the Client. Jacobs accepts no liability or

